

DH-PFS3103-1GT1ET-60

3-Port Unmanaged Hardened Desktop Switch with 2 Port PoE

PoE 2.0



System Overview

DH-PFS3103-1GT1ET-60 is an unmanaged Hardened PoE Switch with 1 \times 10/100Mbps PoE Ports. It provides 1 \times 10/100 Mbps Ethernet ports , 1 \times 1000M SFP and 1 \times 10/100/1000 Mbps uplink ports. The product is equipped with two types of transmission modes (Extend Mode On/Extend Mode Off). The red port supports the IEEE802.3bt and the Hi-PoE standards. The maximum power consumption is 60 W. It also supports PoE watchdog to avoid manually maintenance and device restart, which can realize the intelligent management and reduce the cost.

Functions

Intelligent PoE

Provides control over power consumption and offers real-time monitoring to ensure power supplies receive priority with important ports and to prevent malfunctions caused by changes in power consumption. Supports ultra wide power supplies and is able to adapt to IPC power fluctuations.

Hi-PoE 60W (Orange Port)

In addition to the IEEE802.3af and IEEE802.3at standards, orange port also supports a maximum power output of 60W for powering high-power devices.

PoE Watchdog

Adopts the innovative PoE Watchdog. PoE Watchdog can be switched on by dialing or turning on the WEB page switch. It enables the switch to automatically detect port status and restart failed ports to recover connection in case of IPC connection exception. This enables intelligent operation and maintenance management in its truest sense, effectively reducing manual maintenance costs.

- * The parameters and datasheets below can only be applied to V2.0 (version 2.0)
- Intelligent PoE
- Hi-PoE 60W (orange port)
- · 8-pin assignment PoE power supply
- · Long distance PoE
- · PoE watchdog
- · Wide working temperature













Long Distance PoE

By dialing or enabling long-range transmission on the WEB interface, the transmission distance of a PoE port can be up to 250 m, meeting the requirements of wired transmission (bandwidth reduced to 10 Mbps).

8-pin Assignment PoE Power Supply

Supports 8-pin simultaneous power supply (1/2/4/5 positive, 3/6/7/8 negative). Signal lines and idle lines supply power at the same time. Compatibility with IPC is enhanced. Cable loss is reduced. Loading capacity is increased.

Scene

The device is applicable for use in different scenarios, including home, office, server farm, and small mall.

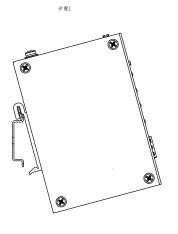
| Specification | |
|---------------------------------|---|
| Hardware | |
| Data Transmission Port | Port 3: 1 × RJ-45 10/100M (PoE) Port 2: 1 × RJ-45 10/100/1000M (PoE) Port 1: 1 × SFP 100/1000M (uplink) |
| Power Supply | 48 V- 57 V DC |
| Operaing Temperature | −30 °C to +65 °C (-22 °F to +149 °F) |
| Operating Humidity | 5% – 95% (RH) |
| Power Consumption | Idling: 3 W Full load: 60 W |
| Performance | |
| Capacity | 7.6 Gbps |
| Packet Forwarding Rate | 4.17 Mbps |
| Packet Buffer Memory | 1 Mbit |
| MAC Table Size | 8K |
| Communication Standard | IEEE802.3/IEEE802.3u/IEEE802.3X/IEEE 802.3ab/IEEE 802.3z |
| PoE | |
| PoE Standard | IEEE802.3af/ IEEE802.3at/ Hi-PoE/ IEEE802.3bt |
| PoE Power | Port 2-3 ≤ 60 W (Hi-PoE), total≤ 60 W |
| Power Consumption Management | Yes |
| PoE Pin Assignment | 1, 2, 4, 5 (V+), 3, 6, 7, 8 (V-) |
| Long Distance PoE | 250 m (820.21 ft) long distance PoE transmission |
| General | |
| Statics Protection | Air discharge: 8 kV Contact discharge: 6 kV |
| Thunder-proof | Common mode: 4 kV Differential mode: 2 kV |
| Net Weight | 0.28 kg (0.62 lb) |
| Product Dimensions | 105 mm × 75 mm × 30 mm (4.13" × 2.95" × 1.18") |

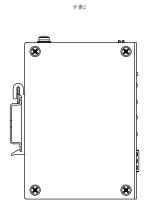
| Transmission Performance: | | | | | |
|---|---|-----------------|--|--|--|
| Switch power supply voltage 53V. CATSE/CAT6. Max. DC resistance < $10 \Omega/100 \text{m}$ | | | | | |
| Cable(m) | Load Capacity(W) | Bandwidth(Mbps) | | | |
| IEEE802.3bt 90 W | | | | | |
| 100 | 71.3 | 100 | | | |
| 150 | 62 | 10 | | | |
| 200 | 51 | 10 | | | |
| 250 | 40 | 10 | | | |
| Hi-PoE 60 W | | | | | |
| 100 | 53 | 100 | | | |
| 150 | 50 | 10 | | | |
| 200 | 47 | 10 | | | |
| 250 | 37 | 10 | | | |
| IEEE802.3at 30 W | | | | | |
| 100 | 25.5 | 100 | | | |
| 150 | 25.5 | 10 | | | |
| 200 | 25.5 | 10 | | | |
| 250 | 25.5 | 10 | | | |
| Note: Data fro | Note: Data from this table was collected by Dahua test lab and is for reference only. | | | | |

Note: Data from this table was collected by Dahua test lab and is for reference only . The actual transmission distance may vary due to power consumption of connected devices or the cable type and status.

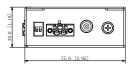
| Ordering Information | | | | |
|----------------------|--------------------------|---|--|--|
| Туре | Model | Description | | |
| PoE Switch | DH-PFS3103- 1GT1ET-60 | Dahua 3-Port Unmanaged Desktop Switch with 2 Port PoE | | |
| | PFS3103-1GT1ET-60 | 3-Port Unmanaged Desktop Switch with 2 Port PoE | | |
| SFP module | GSFP-850-MMF | 1.25G 850nm,500m,LC, Multi-mode | | |
| | GSFP-1310T-20-SMF | $1.25 \mathrm{G}\ 1310/1550\ \mathrm{nm}, \mathrm{Single}\ \mathrm{fiber}, \mathrm{20\ km}, \mathrm{LC}, \\ \mathrm{Single-mode}$ | | |
| | GSFP-1310R-20-SMF | $1.25 \mathrm{G}\ 1550/1310\ \mathrm{nm,Single}\ \mathrm{fiber,20\ km,LC,}$ $\mathrm{Single-mode}$ | | |
| | GSFP-1310-20-SMF | 1.25G 1310 nm,Double fiber,20 km,LC, Single-mode | | |

Installation

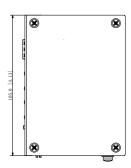




Dimensions (mm[inch])







| Ordering Information | | | | |
|----------------------|-------------------|--|--|--|
| SFP module | GSFP-1310T-20-SMF | 1.25G 1310/1550nm, 20km, LC, Single-mode | | |
| | GSFP-1310R-20-SMF | 1.25G 1550/1310nm, 20km, LC, Single-mode | | |
| | GSFP-1310-20-SMF | 1.25G 1310nm,20km,LC, Single-mode | | |
| | GSFP-850-MMF | 1.25G 850nm,550m,LC, Multi-mode | | |